Del Norte and Humboldt Counties: Status Update of Cancer Incidence, Mortality, and Health Behaviors

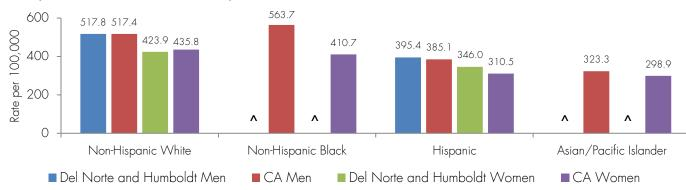
This fact sheet is provided by the California Cancer Registry (CCR) of the California Department of Public Health to show the intersection of cancer and poor health behaviors on California residents. CCR is California's population-based cancer surveillance system, and it collects information on nearly all cancers diagnosed in the state. This information helps to further our understanding of cancer and it is used to develop strategies and policies for its prevention, treatment, and control.

Most Common Cancers and Cancer Related Deaths by Sex, Del Norte and Humboldt Counties, 2008-2012

		INCIDENC	E		
MEN	County Rate	State Rate	WOMEN	County Rate	State Rate
1. Prostate	122.6	126.9	1. Breast	112.6	122.1
2. Lung and Bronchus	69.0	55.8	2. Lung and Bronchus	55.8	42.1
3. Colon and Rectum	48.8	46.0	3. Colon and Rectum	40.8	35.1
4. Bladder	46.2	32.6	4. Uterus	25.3	23.3
5. Melanoma	28.8	27.9	5. Melanoma	24.4	15.6
All Cancer Sites	512.8	476.7	All Cancer Sites	415.9	388.8
		MORTALIT	Ϋ́		
MEN	County Rate	State Rate	WOMEN	County Rate	State Rate
1. Lung and Bronchus	55.6	43.5	1. Lung and Bronchus	40.5	30.4
2. Prostate	25.9	21.1	2. Breast	24.1	21.2
3. Colon and Rectum	18.9	16.7	3. Colon and Rectum	13.3	12.1
4. Liver and Intrahepatic Bile Duct	12.1	10.5	4. Pancreas	7.4	9.3
5. Pancreas	10.1	11.7	5. Ovary	7.4	7.6
All Malignant Cancers	214.4	182.7	All Malignant Cancers	159.6	134.8

Rates are shown as the number of new cases or deaths per 100,000 persons. All rates are age-adjusted to the 2000 United States Standard Population. Confidence intervals can be obtained from the CCR Data and Mapping tool (<u>http://www.cancer-rates.info/ca/</u>) and may help to assess statistical significance of age-adjusted rates.

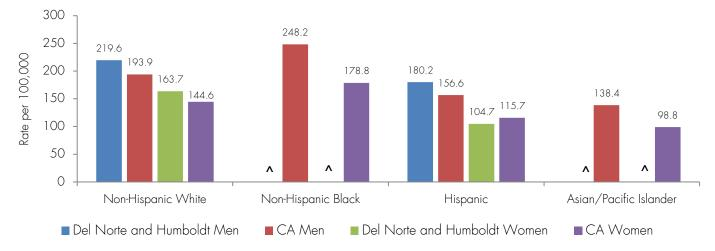
Age-Adjusted Incidence and Mortality Rates by Race/Ethnicity and Sex, Del Norte and Humboldt Counties, All Cancer Sites Combined, 2008-2012



Source: California Cancer Registry, California Department of Public Health.

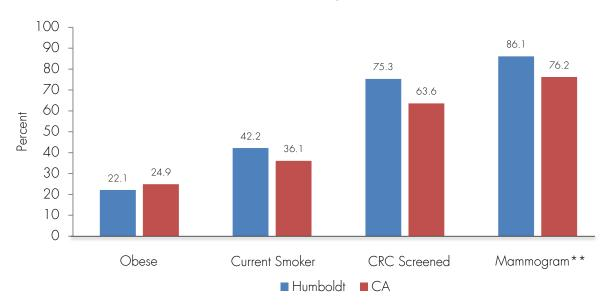
^ Rates based on counts less than 15 have been suppressed.

Age-Adjusted Incidence and Mortality Rates by Race/Ethnicity and Sex, Del Norte and Humboldt Counties, All Cancer Sites Combined, 2008-2012



Source: California Cancer Registry, California Department of Public Health. ^ Rates based on counts less than 15 have been suppressed.

Poor lifestyle choices such as overuse of alcohol, smoking, poor diet, and lack of physical exercise are significant contributors in the development and progression of preventable chronic diseases, including several types of cancer. Modification of negative risk behaviors and an increased awareness towards maintaining healthy lifestyle behaviors are vital to the prevention and/or early treatment for improvement of chronic disease outcomes. The California Behavioral Risk Factor Surveillance System (BRFSS) is an annual statewide telephone survey developed to collect data on the health-risk behaviors and use of preventative services among adults in California. BRFSS data are used to help target and build health promotion activities around the state.



Prevalence of Health Risk Behaviors*, Humboldt County versus California, 2012

Source: 2012 California Behavioral Risk Factor Surveillance System, California Department of Public Health.

* Data are weighted to the 2010 California population. Obesity is based on Body Mass Index (BMI) \geq 30.

** Mammogram in past two years among females \geq 40 years of age.

Colorectal cancer (CRC) screened is defined as having been screened by use of either a sigmoidoscopy in the last five years, a colonoscopy in the last ten years, or by a fecal occult blood test (FOBT) home kit in the last year.